


color, shape, and movement. The Art Garden will employ thousands

of origami lotuses made from a light-sensitive paper, called

cyanotype, to create this dynamic installation.








To begin, start with the blank side of the square paper facing towards you.

Fold two opposite corners together.

Unfold.











Fold the other two corners together and unfold again.











Fold each corner to the center.





Fold each corner to the center again.









Fold each corner to the center.





Unfold the corners once.










Partially fold back the corners leaving a small frame around the edge of the paper to create an 8-sided star.











Fold the inner corners to the center of the paper.

(The flower should start appearing!)











Fold the corners out from the center and curve them around to the other side.







Admire your lotus flower!

Great job on creating your origami lotus flower.







